




# METABUILDING PLATFORM USER GUIDE

**Grant Agreement No.:** 873964

Project acronym: METABUILDING

**Document Created:** January 2023

: Adeel Ahmed (Ecowise)







# Contents

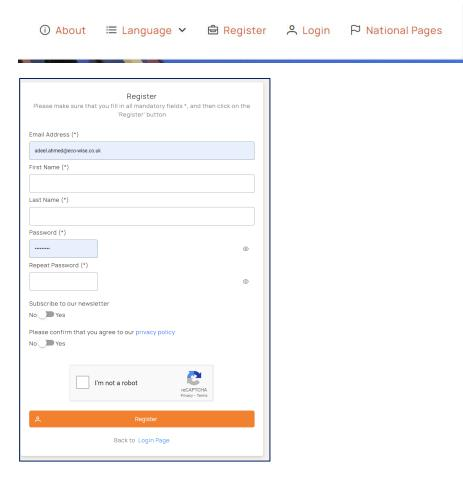
1-	REGISTRATION	3
2-	LOGIN	4
3-	UPDATE PROFILE	5
4-	CHANGE YOUR PASSWORD	6
5-	My ORGANISATION	7
6-	UPDATE AND PREVIEW ORGANISATION PROFILE	9
7-	Add a POST - (Only available to Organisation Administrators)	11
8-	PRODUCT – (Add and Manage)	12
9-	SERVICES – (Add and Manage)	16
10-	ADD OPPURTUNTIES	18
11-	ECOSYSTEMS – (CREATE, MANAGE & JOIN)	20
12-	CREATE NEWS – (Only available to Cluster Administrators)	22
13-	CREATE CALLS (Funding Opportunities)	23
14-	DIGTAL TOOLS	24
15-	My METABUILDING	27
16-	NATIONAL CLUSTERS	28
17-	LANGUAGE OPTIONS	28



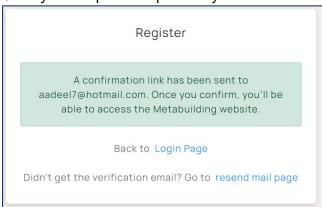
#### 1- REGISTRATION

## https://www.metabuilding.com/

Click on "Register" tab from the menu bar and complete the form

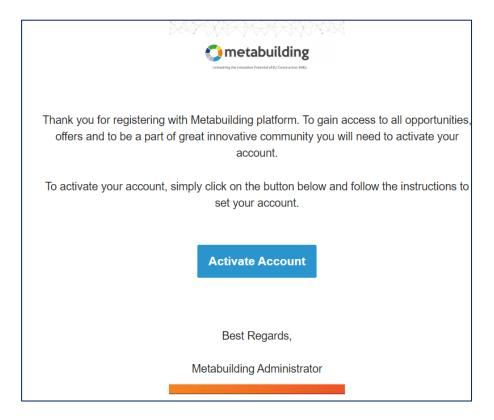


Once you complete the process you will receive a verification email





# Verify and activate your account



#### 2- LOGIN



Use login tab to access your account



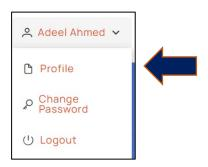
After logging in, the platform will direct to "Home" page in "My Metabuilding" tab.



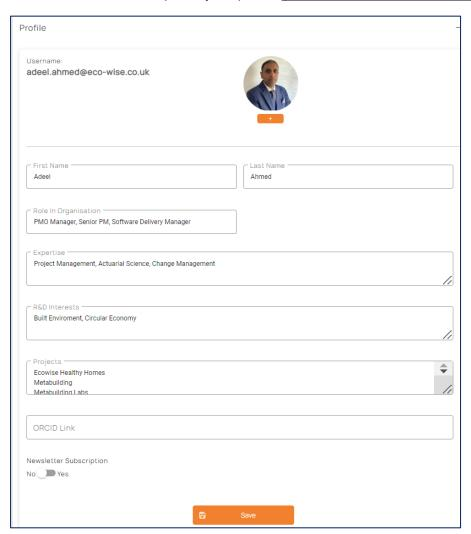


#### 3- UPDATE PROFILE

Update personal profile.



Use the form below to update your profile (profile details are not viewable by other users)





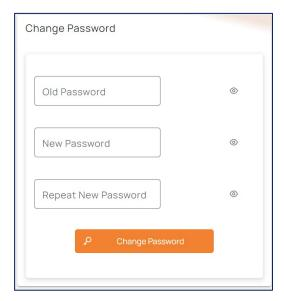


#### 4- CHANGE YOUR PASSWORD

### Password can be updated via tab below



## Update and Save



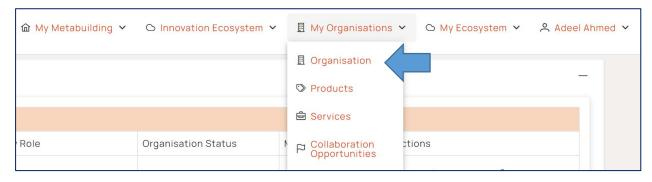




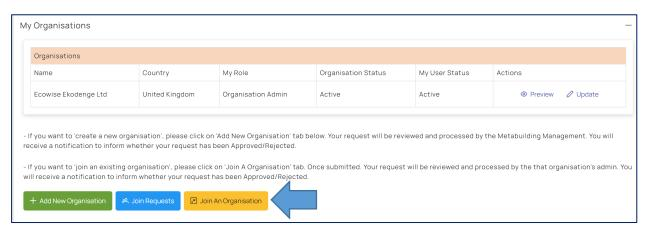
## 5- My ORGANISATION

Join an existing Organization or Add a new Organization

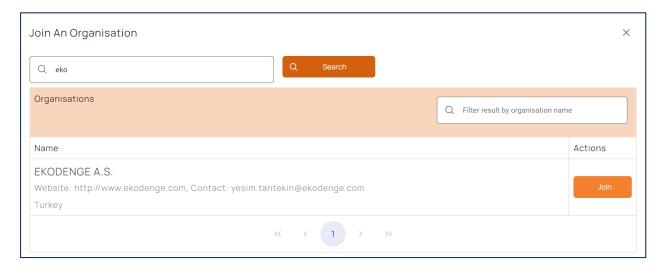
### "JOIN" an Organisations



### Click "Join Organisation"

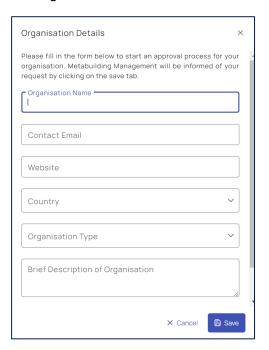


#### Search and Join





## "ADD" an Organisations




## New Organisations requires approval from the Metabuilding-Admin



Once approved you will receive an email notification, you may proceed to update your Organisation,

#### Email confirmation will appear as such:



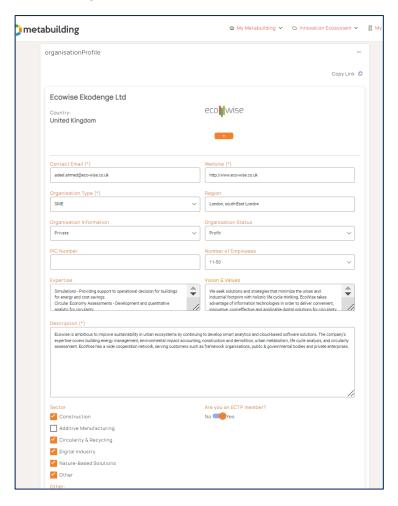


#### 6- UPDATE AND PREVIEW ORGANISATION PROFILE

You can access your organisation profile via "My Organisation" tab



# "Update" Organisational Profile



## **Update Organisation Logo**



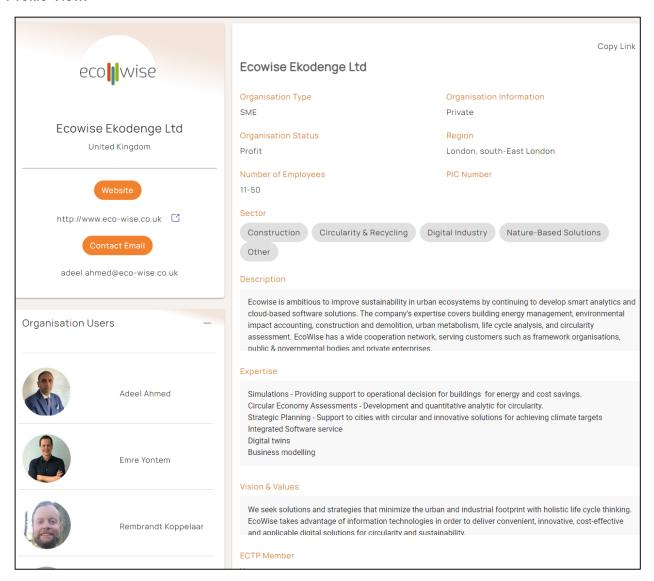




#### Preview Organisational Profile.



#### Profile View:





## 7- Add a POST - (Only available to Organisation Administrators)

Post function can be used to communicate with members of your organisation



#### "Add New Post"



#### Complete the form - and Save



It will appear the in "My Metabuilding Page"

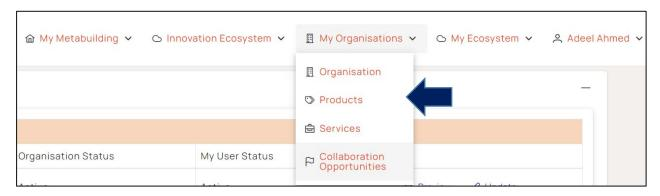




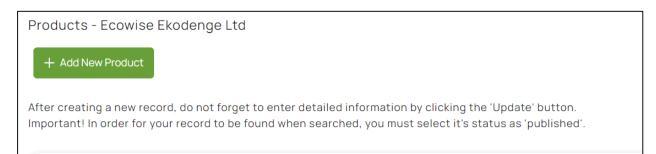


## 8- PRODUCT - (Add and Manage)

You can publish your products via "My Organisation" tab



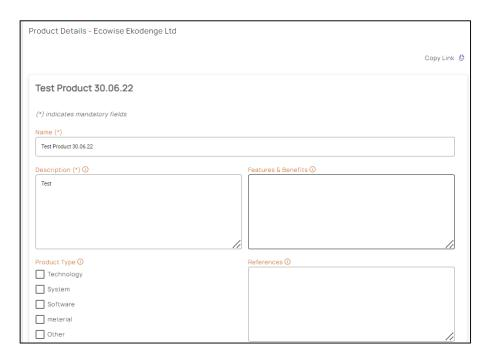
### Click "Add New Product"



### Complete the form - and Save





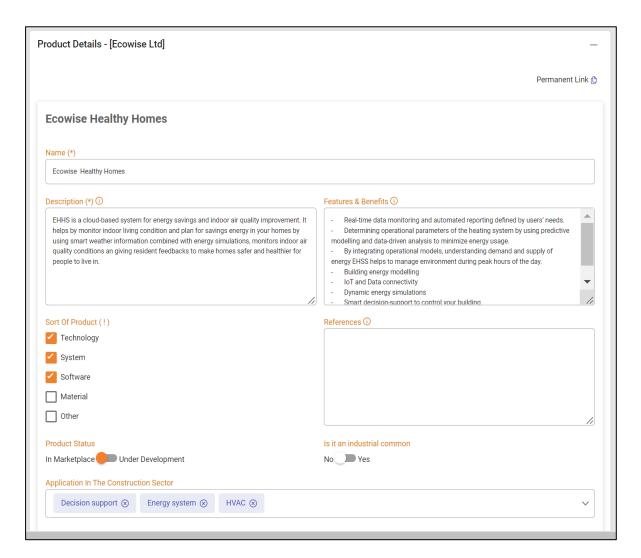


You can update, delete or preview your product(s).

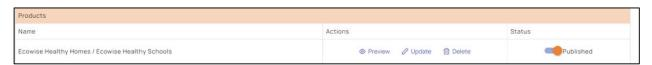


Update information about your product(s)



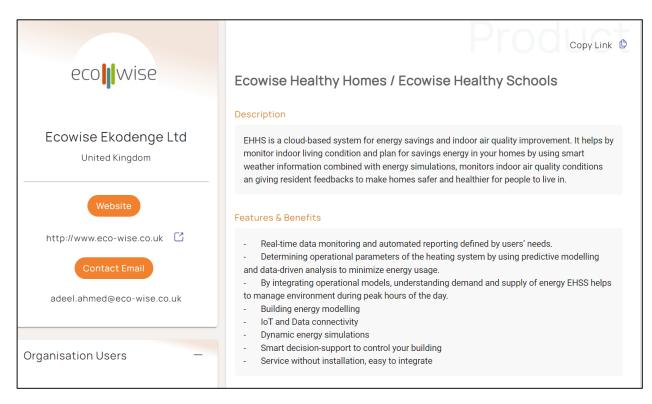


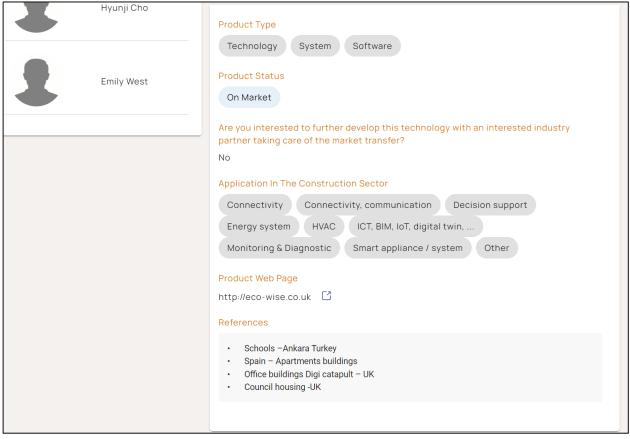
The product will not be accessible via search unless it has been "Published".



Preview & Publish your Product Profile



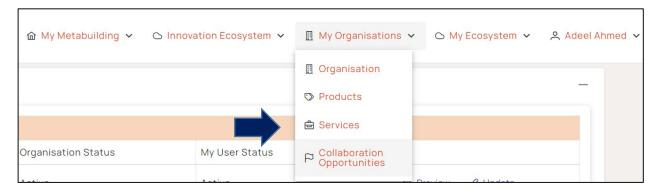






### 9- SERVICES - (Add and Manage)

You can publish your Service(s) via "My Organisation" tab



#### Click "Add New Service"

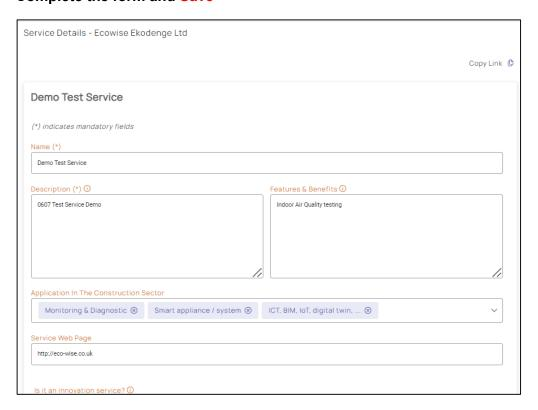
Services - Ecowise Ekodenge Ltd

+ Add New Service

After creating a new record, do not forget to enter detailed information by clicking the 'Update' button.

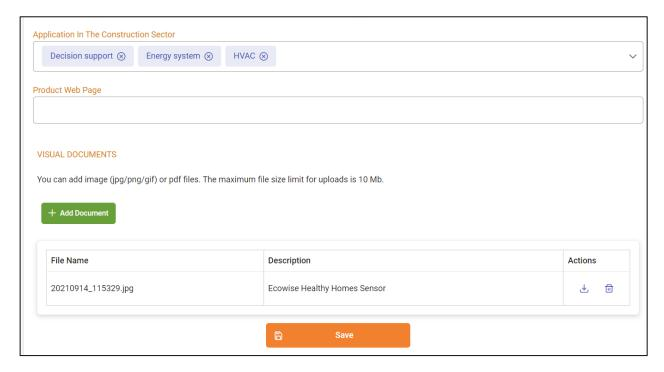
Important! In order for your record to be found when searched, you must select it's status as 'published'.

### Complete the form and Save





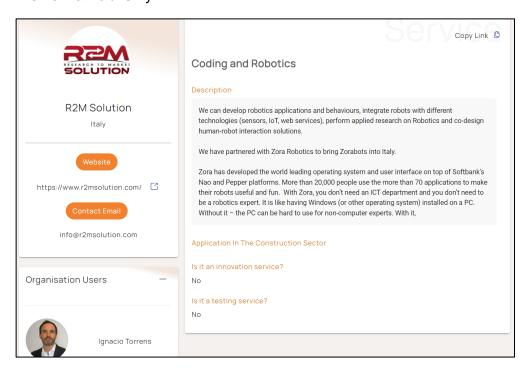




The service will not be accessible via digital tools unless it has been "Published"



#### Preview & Publish your Service

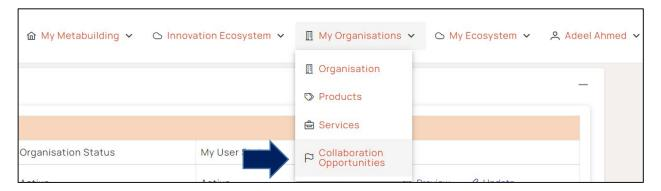






#### **10-ADD OPPORTUNTIES**

You can publish your Opportunity(s) via "My Organisation" tab



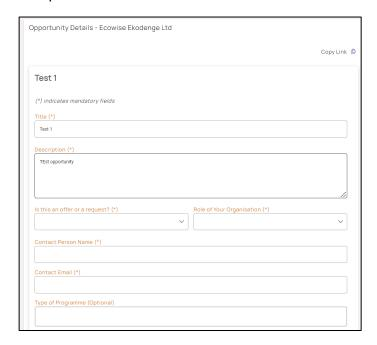
### Click "Add New Opportunity"

Opportunities - Ecowise Ekodenge Ltd

+ Add New Opportunity

After creating a new record, do not forget to enter detailed information by clicking the 'Update' button. Important! In order for your record to be found when searched, you must select it's status as 'published'.

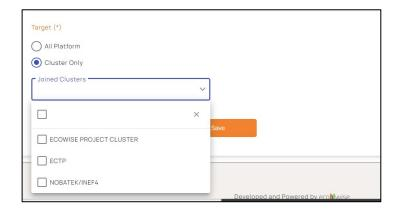
#### Complete the form – and Save



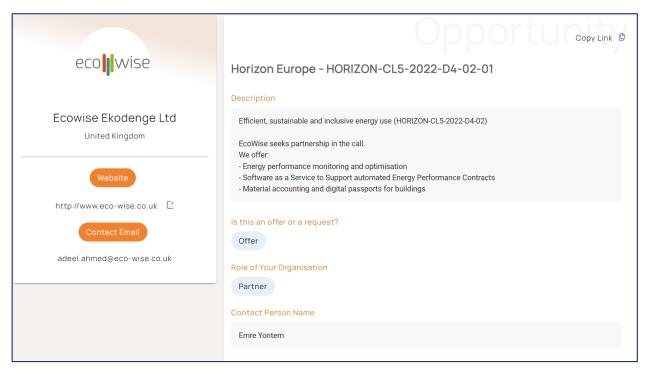
Target your Audience







# Preview & Publish your Opportunity



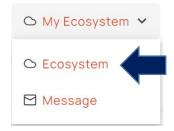
### The Opportunity will not be accessible via digital tools unless it's been "Published"







## 11-ECOSYSTEMS - (CREATE, MANAGE & JOIN)



#### Join Ecosystems



- \*\* Joining requests are subject to approval from Cluster Administrator \*\*
  - Create and Manage Ecosystem.



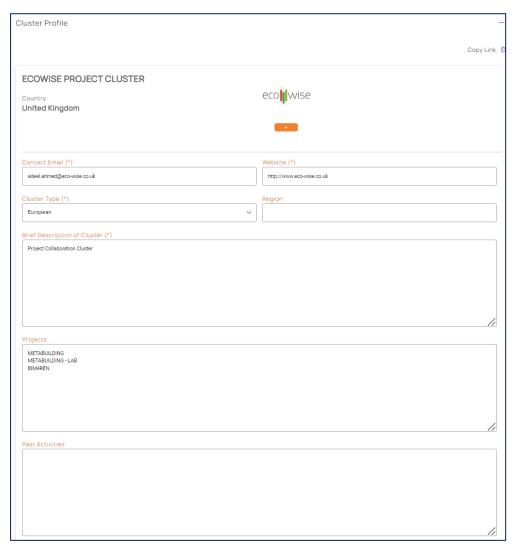
New Ecosystem require approval from the Metabuilding-Admin. Once Approved you will receive an email Notification





## Update Ecosystem Profile





## Create Working Groups



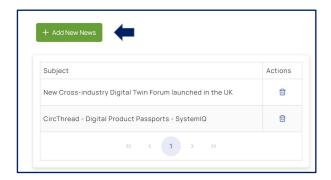




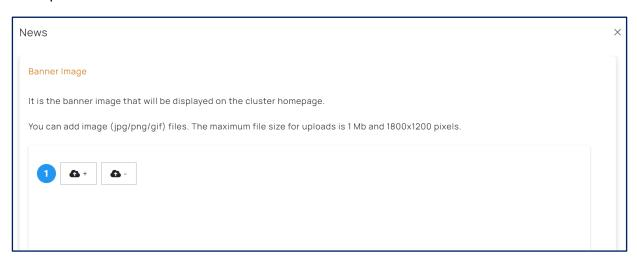
## 12-CREATE NEWS – (Only available to Cluster Administrators)



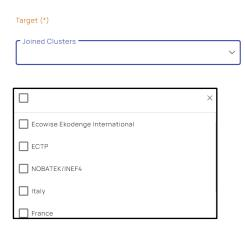
#### Add News



### Complete the form - and Save



## Target your Audience -







## 13-CREATE CALLS (Funding Opportunities)

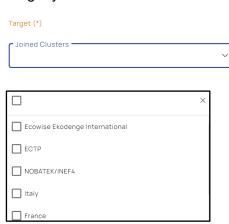
Add New Calls – (Only available to Cluster Administrators)



## Complete the form - and Save



# Target your Audience -



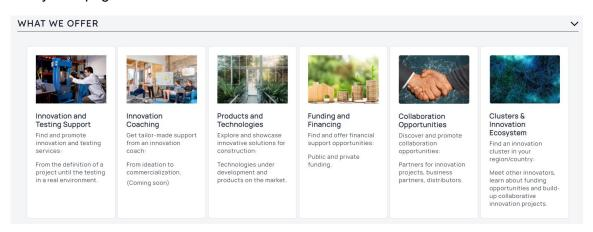




#### 14-DIGTAL TOOLS

You can use the "Digital Tools" to find product, service, organisations and collaboration Opportunities.

You can access Digital tools (What we offer) through the Metabuilding Landing Page and the ecosystem pages.

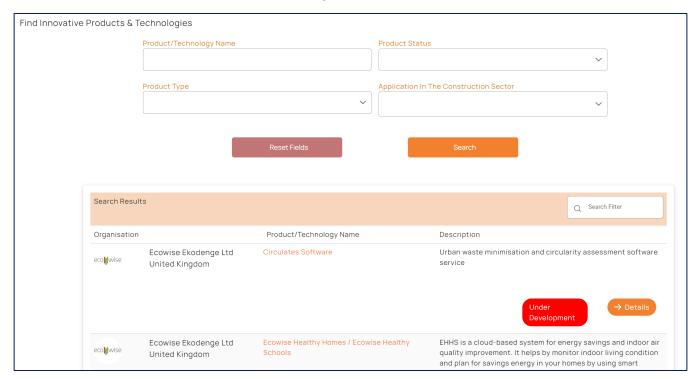


Digital tools can be accessed from the Menu bar too.

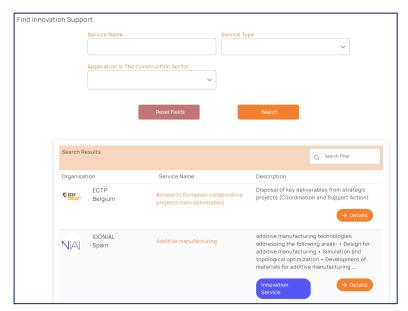




• Find Innovative Product and Technologies:



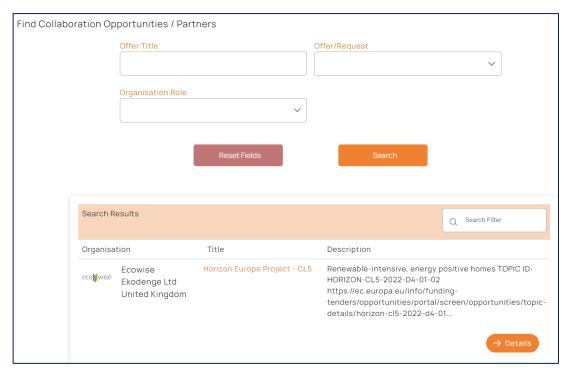
## Find Innovation Support



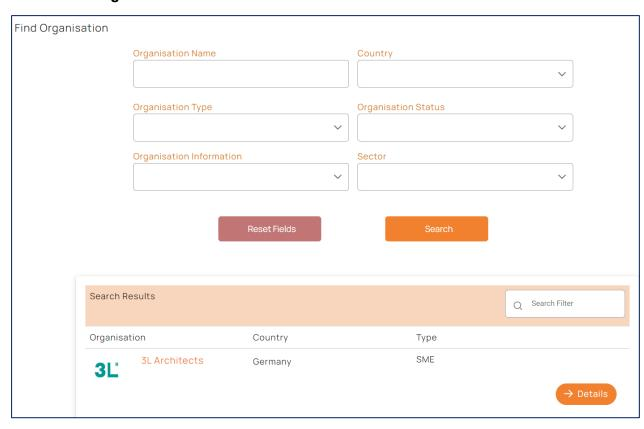




## • Find Collaboration Opportunities / Partners



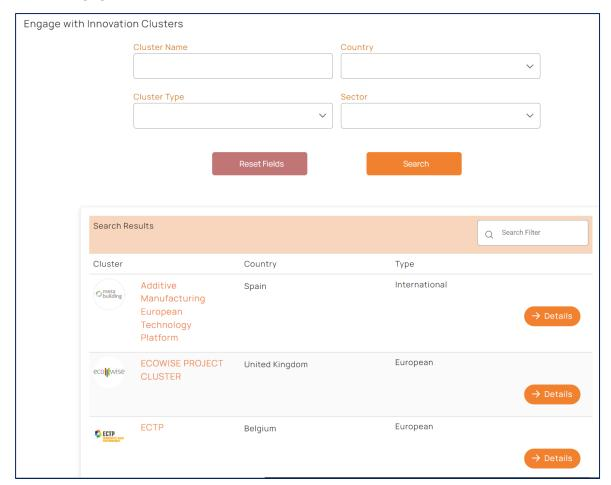
## Find Organisation





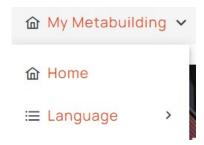


# Engage with Innovations Clusters



#### 15- My METABUILDING

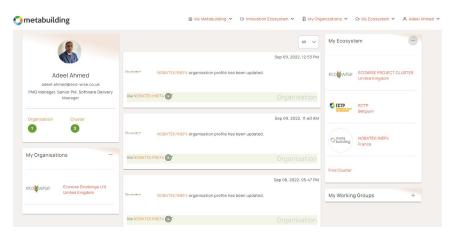
## Access "My Metabuilding" Page via Menu Bar







### Home Page – Feed Page



### **16-NATIONAL CLUSTERS**

National cluster can be accessed through the menu bar



#### 17-LANGUAGE OPTIONS

Language options can be accessed through the menu bar.

